

# **SUVEN Life Sciences**

#### Communication to investors Sep 2013

11-Nov-13

2013-14 Q2 results

#### Risk statement

Except for historical information, all of the statements, expectations and assumptions, including expectations and assumptions, contained in this presentation may be forward-looking statements that involve a number of risks and uncertainties. Although Suven attempts to be accurate in making these forward-looking statements, it is possible that future circumstances might differ from the assumptions on which such statements are based. Other important factors which could cause these statements to differ materially including outsourcing trends, economic conditions, dependence on collaborative partnership programs, retention of key personnel, technological advances and continued success in growth of sales that may make our products/services offerings less competitive; Suven may not undertake to update any forward-looking statements that may be made from time to time.



#### FINANCIAL QUICK VIEW

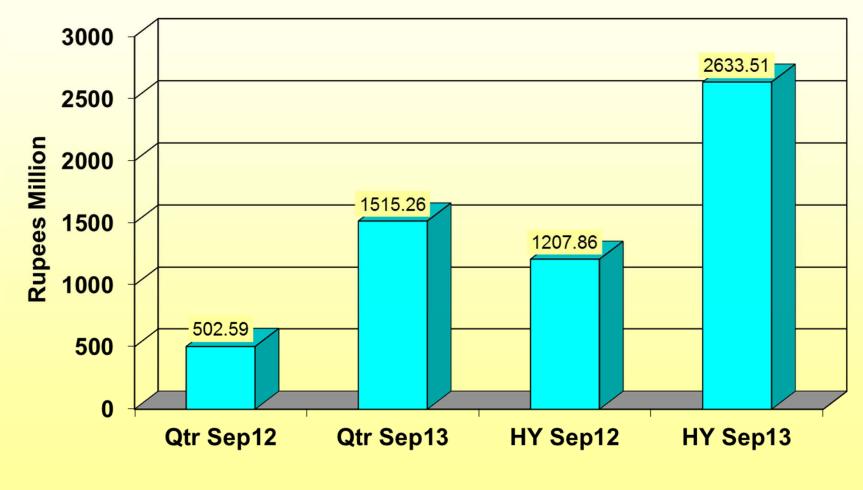
	Q2 Sep 13	HY Sep 13
Growth in revenue	201.49%	118.03%
Growth in PAT	601.92%	421.15%
Growth in EBIDTA	550.40%	373.52%
Growth in Pre-R&D EBIDTA	401.67%	255.03%
Increase in R&D Costs	162.13%	65.89%
R&D to sales	11.81%	9.81%

# MAJOR PROFITABILITY RATIOS

	Q2 Sep 13	HY Sep 13
PAT to Income	30.06%	28.60%
EBIDTA to Income	47.20%	44.70%
Cash Flow to Income	31.52%	30.24%
Pre-R&D EBITDA to Income	59.02%	54.51%



#### **INCOME COMPARISON**

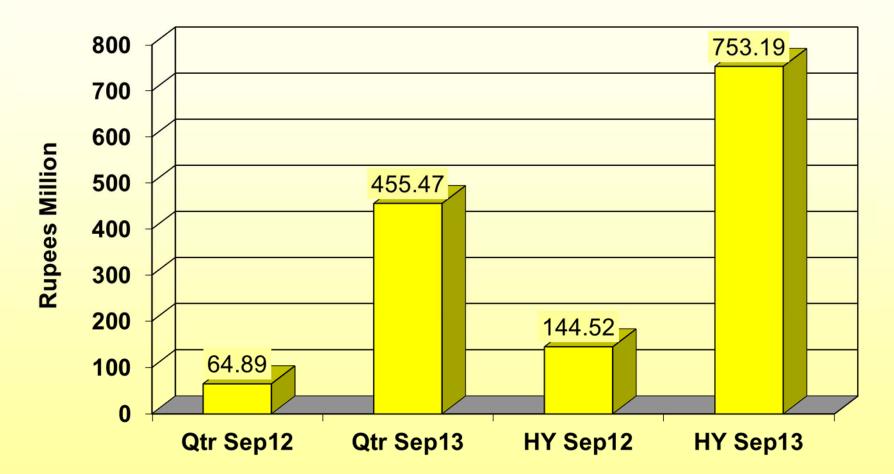


2013-14 Q2 results

11-Nov-13



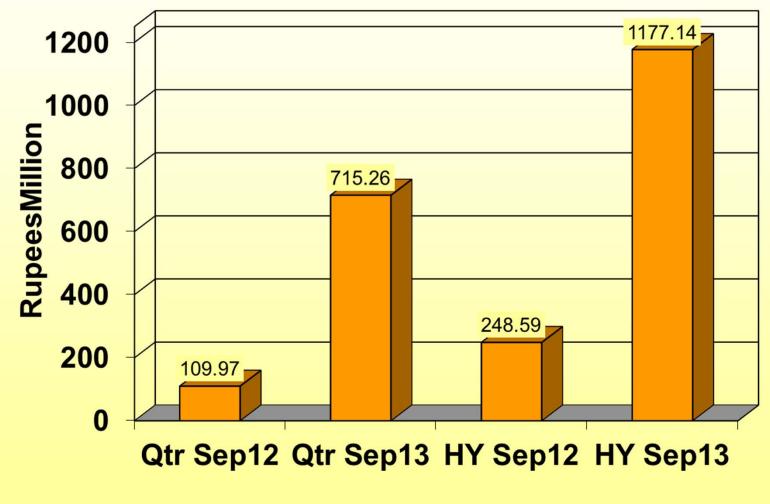
### PROFIT COMPARISON



2013-14 Q2 results



### EBIDTA COMPARISON

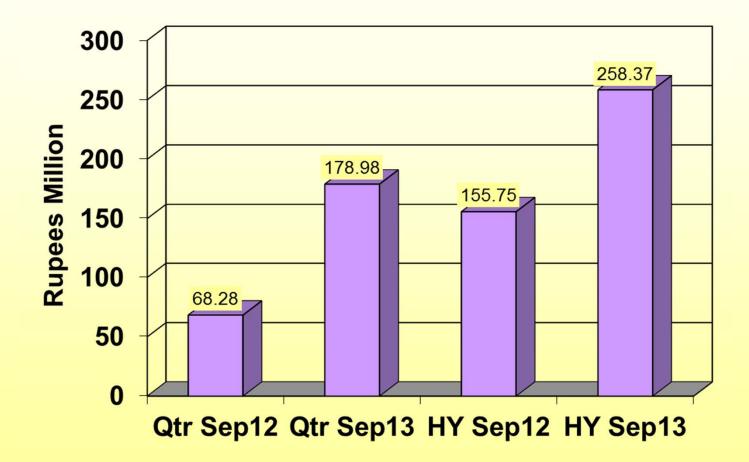


11-Nov-13

2013-14 Q2 results

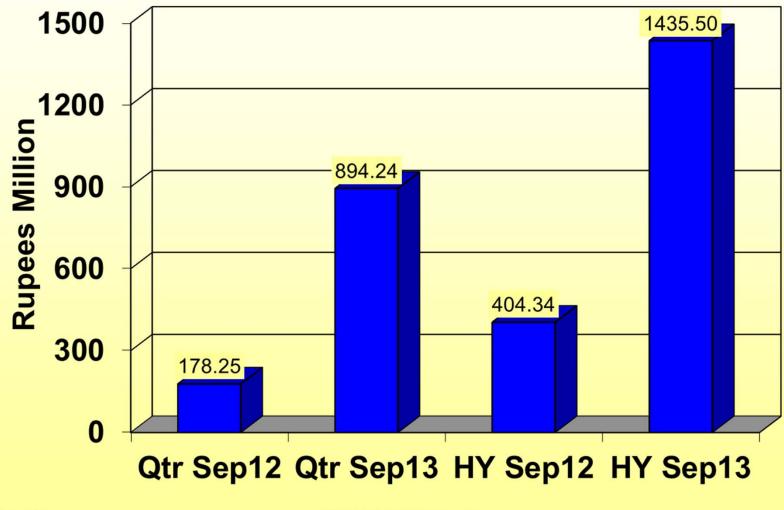


### R & D – EXPENDITURE





#### PRE-R&D EBIDTA

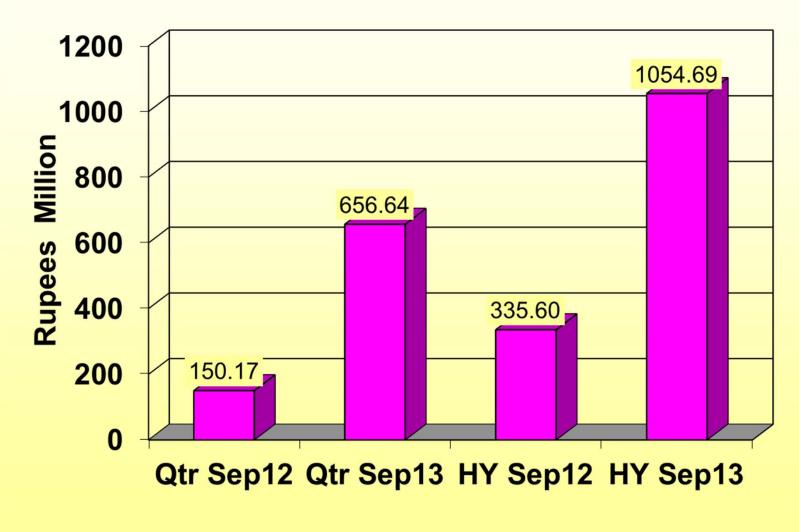


11-Nov-13

2013-14 Q2 results



#### PRE-R&D CASHFLOW



11-Nov-13



## Status for the half year

- Suven has 607 product patents for 18 inventions and 35 process patents
- Number of active CRAMS projects during period 90
- SUVN 502 entered Phase **1b** clinical trial in USA
- Suven Life Sciences presenting the positive pharmacology data of 4 NCEs at Society for Neuroscience (SFN-2013) Annual Meeting held at San Diego, USA between Nov 9 and 14.